Introducing the Year 9 Options Process

Aspirations and Options Assembly, followed by discussions with your tutor

Year 9 Parents' Evening and Aspirations Day
Thursday 7th March 2024





Introducing the Year 9 Options Process

- What is the options process?
- What choices are available?
- What are the timescales?
- Who can help me?





Options Timeline

This week:

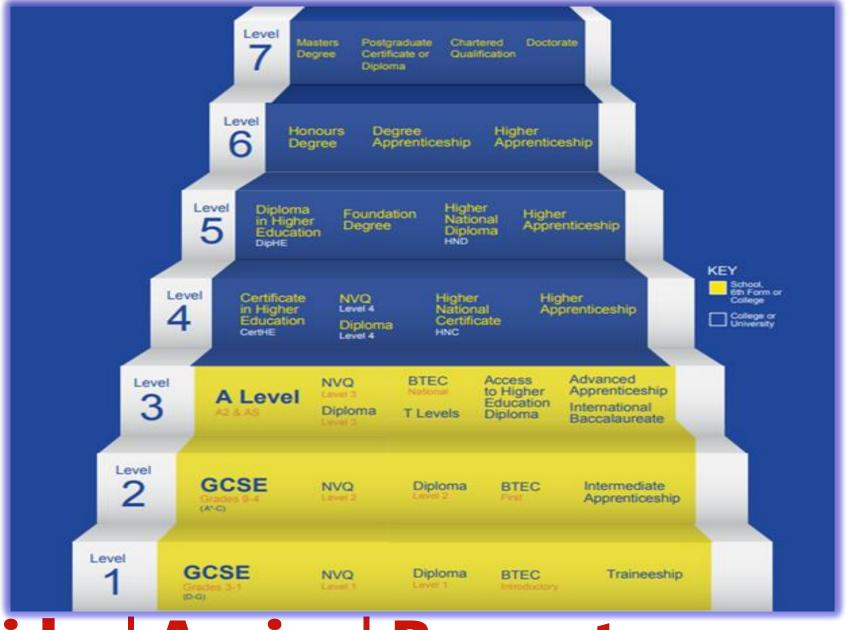
- Introductory video delivered by Mrs Rogers
- Assembly Mrs Roberts/Mr Stamper
- Careers Fair showcasing employers and educational establishments
- Options/Aspirations Parents Eve
- Subject videos released- offering course information



The Education Ladder









What does GCSE stand for?

A. General Certificate of Secondary Education

B. Graded Certificate of School Exams


C. General Certification of Secondary Exams

GCSEs stand for General Certificate of Secondary Education and were first taught in 1986!





What is the highest grade in a GCSE Exam?



In the past GCSE students were given marks between A* (the highest) and G (the lowest) however things have changed! Grades now range from 9 (highest) to 1 (lowest)



What does BTEC stand for?

- A. Business and Technology Education Council
- B. British Technical and Engineering Certification
 - C. Basic Training and Education Curriculum

Based on your overall score, you'll be awarded a Pass (P), Merit (M), Distinction (D) or Starred Distinction (D*)



What does NCFE stand for?

- A. National Certificate for Further Education
 - B. Northern Council for Further Education
 - C. National Centre for Further Education

The qualification is graded at level 1 pass, merit, distinction and level 2 pass, merit, distinction and distinction* (equivalent to GCSE grades)



How will you be assessed?

A. Just exams

B. Exams and Course Assessments

C. It depends on the subject

Not all subjects are assessed in the same way. Some subjects may just be exam based whilst others will have a mixture of exams and coursework!



How do you find out what you may want to do?

Year 9 activities:

- Tutor/teacher support
- Family support
- Careers Fair and Options Evening
- 1:1 guidance interviews
- SLT report meetings
- Your own research
- University Visit
- Google Classroom
- Other subject based activities



After year 11... what's next?

You must stay in education or training until you are 18 years old.

Sixth Form



College



Apprenticeship





Sixth Form Vs College

Sixth Form

- Focuses on academic qualifications in a specific subject area
- Normally pick three separate subjects to study
- Similar learning style to school



College

- Focuses on vocational qualifications
- Offers more of practical learning opportunity
- Qualifications may be linked with a specific job or career







Apprenticeships


A way for young people and adults to learn and earn in a real job, gaining a recognised qualification

An apprentice will

- Earn a wage
- Work alongside experienced staff
- Gain job-specific skills
- Get time for training and study related to your role

Apprenticeships are good if you

- If you want to get into employment
- If you don't want to continue with full time study
- Have a focused career path in mind









Post 18 Options, what's available?

You must stay in education or training until you are 18 years old.

University



Apprenticeship



Work





A typical week in Year 10!

Lesson	X Per week
English	x5
Maths	X4 PSHE x1
Science	X5
French	X3
Business	X3
Geography	X3
Core PE	X1.5
Ethics	X0.5





Core subjects (compulsory)

Examined courses:

- English Language
- English Literature
- Mathematics
- Science (at least 2 GCSEs) some students will be invited to study the Separate Sciences - 3 GCSEs

Non Examined courses:

- Core PE
- Ethics
- PSHE



Option choices

Along with the compulsory subjects you will choose 3 option choices

Choice 1

- French
- Geography
- History



Option choices - Choice 2 & 3

Choices 2 & 3 GCSEs

- Geography
- French
- History
- Photography
- Fine Art
- 3D Design
- Fashion & Textiles
- Food & Nutrition

- Film Studies
- Dance
- Drama
- Music
- Sociology
- Religious Studies
- SeparateScience

Choices 2 & 3 Vocational

- Health and Social Care
- Engineering
- Enterprise & Marketing
- Digital Information Technology
- Health & Fitness

You can select one subject from the Arts:

- Fine Art
- 3D Design
- Fashion & Textiles

These subjects are by invitation only:

- Separate Science
- Music



EBacc Qualification

EBacc - English Baccalaureate

- English
- Maths
- Science
- Language (French)
- Humanity (Geography or History)

Choosing the EBacc at GCSE gives you access to a full range of employment options and the broad knowledge that many employers are looking for. The EBacc is also recommended by the most prestigious Universities.



The Google Form

Option Choice 1 * Option choices History Geography French Please choose your top 5 preferences below: 1st Preference You may only choose Separate Science, Computer Science and Music if you have received an invitation letter. You can only study one subject from each of the following subject groups: Arts - 3D Design, Textiles & Art For your 2nd and 3rd Option Choices - please scroll across to view all subjects and select in order of preference. Therefore we will pick your highest preference from each subject group if you choose any of the subjects above. Geog... History French Fine ... 3D D... Phot... Fashi... Drama Dance Digita... Separ... Mus Courses will only run if there are sufficient numbers to justify them. 2nd P.,

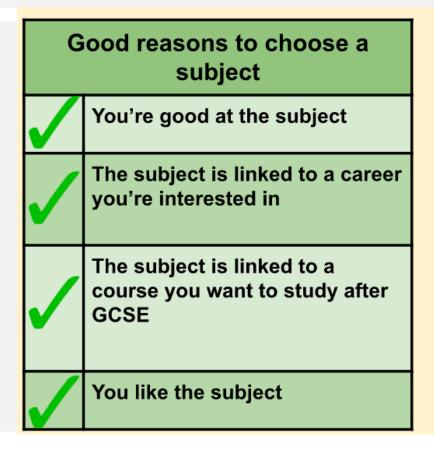
Options form link

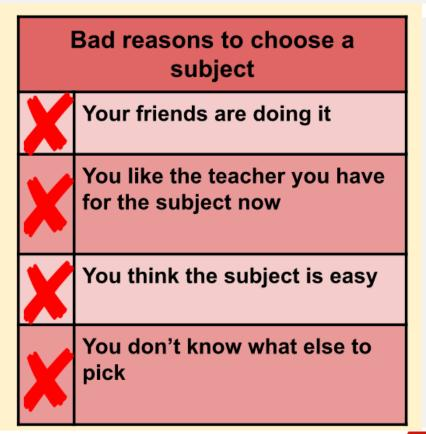


Pride | Aspire | Respect | https://www.youtube.com/watch?v=d_ssJV_XfjQ



Dos and Don'ts







Options Process

Choose a subject that you enjoy - you're going to be studying these subjects for the next 2 years (at least) - and if you enjoy it, you're more likely to do well.

Choose a subject that you're good at - if you're good at something, you're more likely to enjoy it, and keep yourself motivated as well as achieving a good grade at the end of it!



Ask for Advice

Choosing your options is a big decision but you don't have to make it alone. Talk to a range of people to get different views.

- Ask your subject teachers, tutors, Mrs Harvey, Mrs Rogers, Mr Stamper (careers)
 and myself, Mrs Roberts for advice. We know the requirements of the courses really
 well.
- Speak to your **parents**, **carers or relatives**. They want the best for you and know you better than anyone.
- Do you know someone who has studied the course before? They know exactly what the course required of them and what they found interesting and challenging.



Options Timeline

- Thurs 7th March Options form sent to parents
- Friday 22nd March Options form should be completed and submitted
- Summer Term Allocated option subjects will be shared with students/parents
- October Half term Students will have until this date to change their mind and swap option subjects (if there are places left)



What students need to do next....

- Read all the information that school gives me options booklet and watch the subject videos, Parents Evening
- Look up careers which interest me and find out which subjects I will need for them
- Research which topics and assessments I will do in each course.
- Think about what interests me in each subject and what I am good at!
- Maintain a good work ethic and great attendance
- Set yourself high aspirations and expectations

Ask for advice!





Any Questions?

Please contact Mrs Roberts, Mrs Rogers Mr Stamper or Mrs Harvey

Best of Luck!



